State: <u>TAMILNADU</u>

Agriculture Contingency Plan for District: <u>THIRUVALLUR</u>

		1.0	District Agricult	ure profile						
1.1	Agro-Climatic/Ecological Zone									
	Agro Ecological Region / Sub Region (ICAR)	Eastern Ghats And	Eastern Ghats And TamilNadu Uplands And D (8.3)							
	Agro-Climatic Region (Planning Commission)	East Coast Plains A	and Hills Region (Σ	(I)						
	Agro Climatic Zone (NARP)	North eastern zone	(TN-1)							
	List all the districts or part thereof falling under the NARP Zone	Villupuram, Kanch	Villupuram, Kancheepuram, Cuddalore, Thiruvannamalai and Vellore							
	Geographic coordinates of district	Latitude		Altitude						
		12 ⁰ 10 to 13 ⁰ 15 N		79 ⁰ 15 to 80 ⁰ 20 E		39.47m				
	Name and address of the concerned ZRS/ZARS/RARS/RRS/RRTTS	Rice Research Stati	on, Tirur, Tiruval	ur District						
	Mention the KVK located in the district	ICAR-KVK, Tirur,	, Tiruvallur Distric	t						
1.2	Rainfall	Average (mm)	Normal Onset (specify week as	nd month)		Cessation week and month)				
	SW monsoon (June-Sep):	449.5	1 st	Week of June		k of September				
	NE Monsoon(Oct-Dec):	604.1	1st week of October		4 th Wee	ek of December				
	Winter (Jan- Feb)	33.5								
	Summer (Mar-May)	65.7		-		-				
	Annual	1152.8		-		-				

1.3	Land use	Geographical area	Forest	Land under	Permanent	Cultivable	Land under	Barren and	Current	Other fallows
	pattern of the		area	non-	pastures	wasteland	Misc. tree	uncultivable	fallows	
	district (latest			agricultural use			crops and	land		
	statistics)						groves			
	Area (`000 ha)	342.2	19.7	107.9	8.1	8.0	7.7	13.6	26.3	39.3

1.4	Major Soils	Area ('000 ha)	Percent (%) of total
	1 Red	72.2	21.1
	2 Lateritic soils (Alfisols)	15.5	4.4
	3 Alluvial soils (Inceptisols)	24.5	7.2
	4. Black soil	188.9	55.2
1.5	Agricultural land use	Area ('000 ha)	Cropping intensity %
	Net sown area	113.0	132.1
	Area sown more than once	36.3	
	Gross cropped area	149.4	

Irrigation	Area ('000 ha)	Percent (%)					
Net irrigated area	91.8	82.1						
Gross irrigated area	122.1	84.1						
Rainfed area	21.3	17.8	17.8					
Sources of Irrigation	Number	Area ('000	ha)	% area				
Canals	17	1.6		1.8				
Tanks	1895	13.8		15.1				
Open wells	en wells 12775 22.5			-				
Bore wells	1615	56.3		61.4				
Lift irrigation	-	-		-				
Other sources(tube wells& filter points)	17616	-		63.3				
Total	33918	93.8		130.5				
Pumpsets	-	-		-				
Micro-irrigation	-	-		-				
Groundwater availability and use	No. of blocks	% area	Quality of water					
Over exploited	06	42.9	Salinity level: 757 % go	ood, 24% moderate and 1% poor				
Critical	02	14.3	Residual Sodium Carbo	onate: 100% good				
Semi- critical	05	35.7	Sodium Adsorption Rat	tio:100 % good				
Safe	01	7.1						
Wastewater availability and use	Data not available		-					

Area under major field crops & horticulture etc.

*If break-up data (irrigated, rainfed) is not available, give total area

	Major Field Crops cultivated		Area ('000 ha)*							
		KI	narif	R	abi	Summer	Total			
		Irrigated	Rainfed	Irrigated	Rainfed					
1	Paddy	36.8	2.2	28.4	1.2	10066	96.8			
2	Groundnut	2.5	7.5	18.0	-		28.0			
3	Greengram	-	0.2	1.9	-	-	13.1			
4	Sugarcane	54.0		12.9			10.0			
5	Gingelly		1.0	1.0			2.0			
	Others	-	-	-	-	=	-			
	Horticulture crops - Fruits	Total area								
1	Mango				9.6					
2	Banana				1.6					
3.	Guava				0.2					
4.	Water melon				0.4					
5.	Citrus				0.098					
	Horticultural crops - Vegetables				Total area					
1	Brinjal				0.2					
2	Cowpea				0.1					
3	Bhendi				0.1					
4	Greens				-					
5	Bitter gourd				-					
	Flowers									

	Medicinal and Aromatic crops	Total area
1	Medicinal and Aromatic crops	
2	Ocimum	0.058
	Plantation crops	Total area
1	Coconut	11.1
	Fodder crops	Total area
	Total fodder crop area	
	Grazing land	7.9

1.8	Livestock	Male ('000)	Female ('000)	Total ('000)
	Non descriptive Cattle (local low yielding)	43.9	54.9	98.8
	Crossbred cattle	97.9	127.4	225.3
	Non descriptive Buffaloes (local low yielding)			194.5
	Graded Buffaloes			
	Goat			321.4
	Sheep			92.9
	Others (Camel, Pig, Yak etc.)			6.0
	Commercial dairy farms (Number)			
1.9	Poultry	No. of farms	Total No. of	f birds ('000)
	Commercial	-	65	54.3
	Backyard	-		-
1.10	Fisheries (Data source: Chief Planning Officer)	<u> </u>		
	A. Capture			

i) Marine (Data Source: Fisheries Department)	No. of fishermen	Boats			Nets	Storage facilities
•		Mechanized	Non- mechanized	Mechanized (Trawl nets, Gill nets)	Non-mechanized (Shore Seines, Stake & trap nets)	(Ice plants etc.)
	22029	338	1194/3360	1106/118644	204 / 0	29 / 6
	No. Farme	r owned ponds	No. of R	eservoirs	No. of village	tanks
ii) Inland (Data Source: Fisheries Department)	1	855	(5	174	
B. Culture						
	W	ater Spread Area (ha)		Yield (t/ha)	Production	('000 tons
i) Brackish water (Data Source: MPED. Fisheries Department)	A/ 3500		0.001		5.243	
ii) Fresh water (Data Source: Fisheries Department)	1681593		0.004		6.794	
Others			0.000		80.357	

	Reservoir	Intensive Inland Fish Culture in major irrigation & seasonal tanks	FFDA Tanks	Short seasonal tanks & ponds	Derelict water	Aquaculture farm	Estuaries & backwaters
Inland Fish Production for Thiruvallur district (Quantity in tonnes) 2008- 2009/	3263	7813	749	8032	215	86	9236

	Mechanised	Motorised	Non mechanised	Shore Seine	Total
Marine Fish Production- Craft wise (Quantity in tones) 2008-2009	-	4166.70	4844.50	0.00	9011.20

	Number of fishing villages		No. of Fish La	anding Centres					
		Major	Major Minor Total						
Marine Fishing villages & Landing Centres (Thiruvallur district)	58	1	27	28					

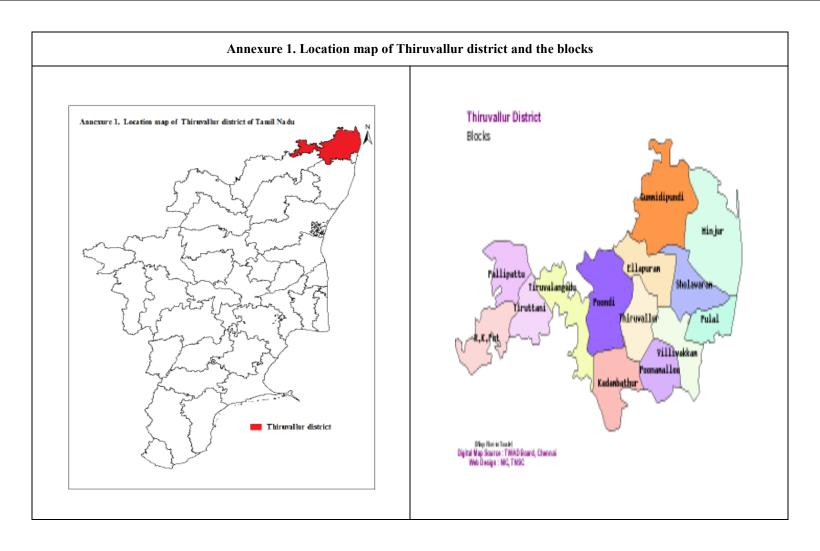
		Number of crafts								
	Mechanised	Wooden	Wooden Vallams		FRP Vallams		Wooden Catamarans		FRP Catamarans	
		With engine	Without engine	With engine	Without engine	With engine	Without engine	With engine	Without engine	
Details of fishing crafts- mechanized fishing boats and country crafts	-	-	-	-	-	-	699	2029	-	

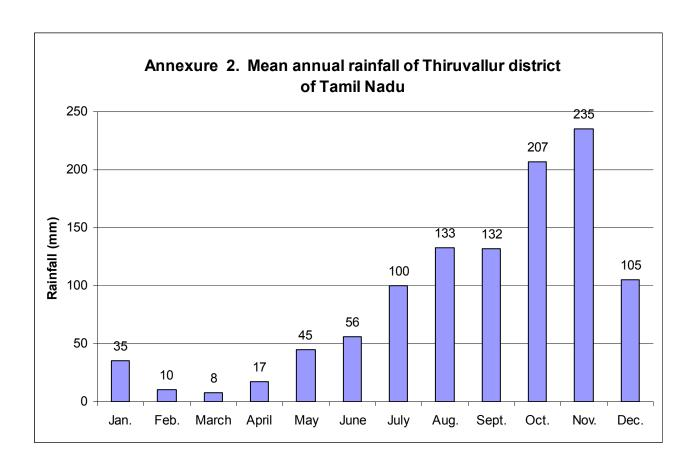
1.11	Production and Productivity of major	K	harif	Rabi		Summer		Total	
	crops (Average of last 3 years: 2006, 07, 08)	Production ('000 t)	Productivity (kg/ha)						
1	Paddy	254.3	4422	-	-			254.3	4422
2	Ground nut	-	-	62.0	3130	-	-	62.1	3130
3	Green gram	-	-	6.0	650	-	-	6.0	650
4	Sugarcane			649.8	120 t/ha			649.8	120 t/ha
5	Gingelly							0.7	0.5
	Major Horticultural crops							32.3	3364
1	Mango							75.0	47741
2	Banana							35.2	13603
3	Guava							0.8	2986
4	Citrus								

1.12	Sowing window for 5 major crops (start and end of sowing period)	Paddy	Ground nut	Pulse
	Kharif- Rainfed	April-July August-November Dec -January	June-July July 1 st FN to Aug 1 st week	June - July
	Kharif-Irrigated	April 1 st FN - May 1 st FN		-
	Rabi- Rainfed	-	-	-
	Rabi-Irrigated	Dec 1 st week – Dec. 30 th	Dec-January	Jan - Feb

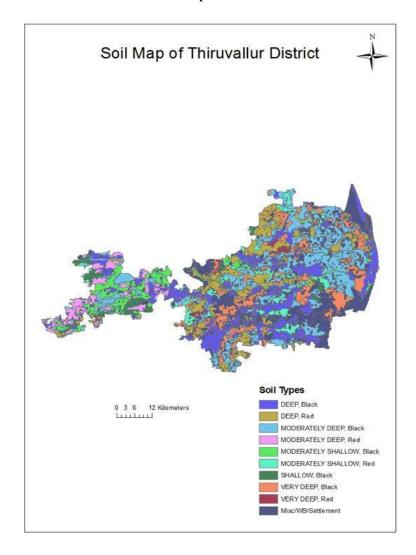
1.13	What is the major contingency the district is prone to? (Tick mark and mention years if known during the last 10 year period)	Regular	Occasional	None
	Drought	$\sqrt{}$		
	Flood	V		
	Cyclone	V		
	Hail storm			√
	Heat wave			✓
	Cold wave			✓
	Frost			√
	Sea water inundation	V		
	Pests and diseases (specify)	V		

1.14	Include Digital maps of the district for	Location map of district within State as Annexure I	Enclosed: Yes
		Mean annual rainfall as Annexure 2	Enclosed: Yes
		Soil map as Annexure 3	Enclosed: Yes





Annexure 3. Soil map of Thiruvallur district



2.0 Strategies for weather related contingencies

2.1 Drought

2.1.1 Rainfed situation

Condition			Suggested Contingency measures				
Early season drought (delayed onset)	Major Farming situation	Crop/cropping system	Change in crop/cropping system	Agronomic measures	Remarks on Implementation		
Delay by 2 weeks (June 3 rd week)	Laterite and red soils	Dry rice (June-Aug) Ground nut (June-Sep) Gingelly (Oct –Feb)	No change	No change	-		

Condition			Suggested Contingency measures				
Early season	Major Farming	Crop/cropping system	Change in crop/cropping	Agronomic measures	Remarks on		
drought (delayed	situation		system		Implementation		
onset)							
	Laterite and red soil	Dry rice (June-Aug)	Maize/sunflower/groundnut	Making field free of			
Delay by 4 weeks		Ground nut (June-Sep)	Tapioca+ Groundnut	weeds for full utilization			
July 1st week		Gingelly (Oct –Feb)	Groundnut/Gingelly	of water and nutrient			
				Adopt higher seed rate			
				Adopt Seed hardening			

Condition			Suggested Contingency measures				
Early season drought (delayed onset)	Major Farming situation	Crop/cropping system	Change in crop/cropping system	Agronomic measures	Remarks on Implementation		
Delay by 6 weeks (July 3 rd week)	Laterite and red soils	Dry rice (June-Aug) Ground nut (June-Sep) Gingelly (Oct –Feb)	Pure crop of Pearl millet ICMV – 221/ green gram COGG 912	1.Pearl millet cut for fodder 45 and 65 days and left for grains if rains are continued 2. Thinning of crops 3.Top dressing of Urea			

Condition			Sugg	gested Contingency measure	s
Early season drought (delayed onset)	Major Farming situation	Crop/cropping system	Change in crop/cropping system	Agronomic measures	Remarks on Implementation
Delay by 8 weeks (August 1st week)	Laterite and red soils	Dry rice (June-Aug) Ground nut (June-Sep) Gingelly (Oct –Feb)	Fodder Sorghum	Thicker sowing of fodder or green manure for <i>insitu</i> cultivation	
Condition			Sugg	gested Contingency measure	s
Early season drought (Normal	Major Farming situation	Crop/cropping system	Crop management	Soil management	Remarks on Implementation
onset, followed by 15-20 days dry spell after sowing leading	Laterite and red soil	Dry rice (June-Aug)	Timely weeding		
to poor germination/crop stand etc.)		Groundnut (June-Sep) Gingelly (Oct –Feb)	Re -sowing	Frequent Interculture	
Condition			Sugg	gested Contingency measure	S
Mid season drought (long dry spell)	Major Farming situation	Crop/cropping system	Crop management	Soil management	Remarks on Implementation

Condition			Sugges	ted Contingency measures	
Early season drought (delayed onset)	Major Farming situation	Crop/cropping system	Change in crop/cropping system	Agronomic measures	Remarks on Implementation
Vegetative stage	Laterite and red soils	Paddy	Three splits 25kg N and 12.5 kg K at 22-25, 40-45 and -65 day can be adopted Regular monitoring of the crop for pest and disease Timely weed management to conserve soil moisture	Keep the field bund clean to minimize pest and disease attack	Awareness creation on crop/soil management techniques
		Groundnut+ Redgram (7:1) intercropping system	Protection from Thrips transmitted BND and PSND	Mulching with groundnut shells (1ton/acre)	

Condition			Suggested Contingency measures				
Mid season drought (long dry spell)	Major Farming situation	Crop/cropping system	Crop management	Soil management	Remarks on Implementation		
At reproductive stage	Laterite and red soils	Paddy	Foliar spray of 1% urea + 2% DAP + 1% KCL at panicle initiation and 10days later may				
			be taken up for enhancing the rice field, if sufficient soil				

Condition			Suggest	ted Contingency measures	
Mid season drought (long dry spell)	Major Farming situation	Crop/cropping system	Crop management	Soil management	Remarks on Implementation
(long try spen)	Situation	Groundnut+ Redgram (7:1)	moisture is ensured		Пириментатіон
			Regular monitoring of the crop for pest and disease Spray Urea @ 20g/litre of water at 35,45 and 65days after sowing		
			Repeated inter cultivation		

Condition	Condition Suggested Contingency measur					
Terminal drought	Major Farming situation	Crop/cropping system	Crop management	Rabi Crop planning	Remarks on Implementation	
	Laterite and red soils	Paddy	Harvest the crop when 80% of the panicles are ripened	Tied ridges to conserve rainwater during <i>kharif</i> for regular sowing of <i>rabi</i>		
		Groundnut+ Red gram intercropping system	Use mobile sprinkler to maintain optimum soil moisture	crops		

2.1.2 Irrigated situation

Condition			Suggested Contingency measures		
	Major Farming	Crop/cropping system	Change in crop/cropping	Agronomic measures	Remarks on
	situation		system		Implementation
Delayed/ limited	NA				
release of water in					
canals due to low					
rainfall					

Condition			Sugg	gested Contingency mea	sures
	Major Farming situation	Crop/cropping system	Change in crop/cropping system	Agronomic measures	Remarks on Implementation
Non release of water in canals under delayed onset of monsoon in catchment			NA		
Condition			Sugg	gested Contingency mea	asures
	Major Farming situation	Crop/cropping system	Change in crop/cropping system	Agronomic measures	Remarks on Implementation
Lack of inflows into tanks due to insufficient /delayed onset of monsoon	Tank fed red soils and Tank fed black soils	paddy	Blackgram and Greengram are	Irrigation at critical stages Field should be properly leveled for uniform distribution of water	Linkage with NFSM /ISOPOM for seed supply

Condition			Su	ggested Contingency me	asures
	Major Farming situation	Crop/cropping system	Change in crop/cropping system	Agronomic measures	Remarks on Implementation
		Paddy	Short duration varieties	-	-
		Groundnut (Jan- April) TMV Pollachi red+ Redgram (LRG 30) intercropping (7:1)	Normal Season cropping system TMV 2 POL 1 TAG 24	Normal sowing are done Soil Test based fertilizer recommendation	Under ISOPOM project certified seed of groundnut varieties can be sourced from ORS, Tindivanam/state department supply Under ICDP project certified seeds of pearl millet can be sourced from department
		Pearl Millet	Normal season cropping system KM 2, ICMU 221	Normal sowing - broadcast	

Condition			Sugg	ested Contingency measur	es
	Major Farming	Crop/cropping system	Change in crop/cropping	Agronomic measures	Remarks on
	situation		system		Implementation
Insufficient groundwater recharge due to low rainfall	Bore well irrigated red soils and black soils	Groundnut and Sunflower	No change	Wherever economically viable, mulching should be practiced in between crop rows using locally available mulch material	-
Any other condition (specify)					

2.2 Unusual rains (untimely, unseasonal etc) (for both rainfed and irrigated situations)

Condition			Suggested contingency measure		
Continuous high rainfall in a short span leading to water logging	Vegetative stage	Flowering stage	Crop maturity stage	Post harvest	
Paddy	Drainoutthe excess water	Drainoutthe excess water	Drainoutthe excess water Harvesting at physiological	Shift to safer place, use mechanical drier	
Groundnut	1		maturity stage	Shift to safe place dry in shade	
Greengram				and turn frequently	
Sugarcane					
Gingelly					
Heavy rainfall with high speed winds in a short span ²					
Paddy	Drainoutthe excess water and tying of lodged plants		Drainoutthe excess water		
Groundnut	Drainoutthe excess water				
Greengram					
Sugarcane	Drainoutthe excess water tying of lodged plants			Shift to safe place	
Gingelly	Drainoutthe excess water			Shift to safe place dry in shade and turn frequently	
Outbreak of pests and diseases due to unseasonal rains					
Plant Hoppers, Sheath blight Grain discolouration	Protect against sheath blight	Set up light trap Spray Hexoconazole for protection against rice blast	Spray carbendazim+ thiram to manage grain discolouration	Dry the grains to 12% moisture level and store	
Gingelly					

Groundnut	Need based Integrated		
Greengram	Pest management		
Sugarcane	practices		

2.3 Floods

Condition	Suggested contingency measure				
Transient water logging/ partial inundation	Seedling / nursery stage	Vegetative stage	Reproductive stage	At harvest	
Paddy	Drainage, Appropriate Plant protection against Thrips	Drainage, appropriate Plant protection management for leaffolder, gall midge & stem borer and BPH	Drainage, appropriate Plant protection management	Drainout excess water	
Groundnut	Drainage appropriate Plant protection management	Drainage appropriate Plant protection management	Drainagea appropriate Plant protection management	Drainout excess water	
Continuous submergence					
for more than 2 days					
Paddy	Drainout excess water	Drainout excess water, gap	Drainout the excess water	Drainout the excess water	
Groundnut		filling, top dressing with urea			
Sugarcane					
Greengram					
Blackgram					
Sea water intrusion					
Paddy	-				

2.4 Extreme events: Heat wave / Cold wave/Frost/ Hailstorm /Cyclone

Extreme event type	t type Suggested contingency measure				
	Seedling / nursery stage	Vegetative stage	Reproductive stage	At harvest	
Heat Wave	Not applicable				
Cold wave					
Frost					
Hailstorm					
Cyclone					

2.5 Contingent strategies for Livestock, Poultry & Fisheries

2.5.1 Livestock

	Suggested contingency measures				
	Before the event	During the event	After the event		
Drought					
Feed and fodder availability	As the district is moderately prone to drought the following measures to be taken to mitigate the drought situation Sowing of cereals (Sorghum) and leguminous crops during North-East monsoon under dry land system for dry fodder production. Harvesting of fodder crops and hay making during the months of January and February for use in summer months/drought season. Ensiling and enrichment of surplus green grasses and sugarcane tops. Motivating the sugarcane farmers to convert	Harvest and use biomass of dried up crops (Paddy/groundnut/Greengram) material as fodder Chaffing of green and dry fodder to avoid wastage Use of unconventional and locally available cheap feed ingredients for feeding of livestock. Enrichment of dry fodder with urea, Salt and molasses. Continuous supplementation of minerals to prevent infertility. Transport of dry fodder bales from the fodder grid at DLF, Hosur to the drought affected villages Advising the farmers to feed balanced ration during summer months.	Encourage progressive farmers to grow multi cut fodder crops of sorghum/bajra/maize(UP chari, MP chari, HC-136, HD-2, GAINT BAJRA, L-74, K-677, Ananad/African Tall, Kisan composite, Moti, Manjari, B1-7 on their own lands & supporting them with assisting infrastructures like seeds, money manure. Supply of quality seeds of COFS 29, Stylo and fodder slips of Co3, Co4,		

	green sugarcane tops in to silage by the end of February Create awareness on establishment of pasture with drought resistant fodder Varities like Guinea grass, stylo, kolukkattai grass, Acacia trees, etc. Creation of tree fodder models with Subabul, Glyricidia, Agathi, etc for tree fodder production during summer. Encouraging farmers to cultivate short-term fodder crops like sunhemp. Keeping sufficient stock of mineral mixture. Popularization of the use of chaff cutters to avoid fodder wastage. Educate the farmers about the proper method of hay making in order to avoid spoilage. Promote Azola cultivation at backyard Capacity building and preparedness of the stakeholders and official staff for the unexpected events	Feeding of chaffed and salt sprinkled crop residues. Supplementation of tree fodder with the available grass fodder. Feeding livestock with locally available cheaper brewery waste. Using of ensiled grasses and sugarcane tops during the drought period. Promotion of cultivation of Horse gram as contingent crop and harvesting it at vegetative phase as fodder Encourage mixing available kitchen waste with dry fodder while feeding to the milch animals	guinea grass well before monsoon Flushing the stock to recoup Replenish the feed and fodder banks
Drinking water	Adopt various water conservation methods at village level to improve the ground water level for adequate water supply. Identification of water resources Desilting of ponds Rain water harvesting and create water bodies/watering points (when water is scarce use only as drinking water for animals) Construction of drinking water tanks in herding places/village junctions/relief camp locations	Adequate supply of drinking water. Restrict wallowing of animals in water bodies/resources	Watershed management practices shall be promoted to conserve the rainwater. Bleach (0.1%) drinking water / water sources Provide clean drinking water

	Community drinking water trough can be arranged in shandies /community grazing areas		
Health and disease management	List out the endemic diseases (species wise) in that district Procure and stock emergency medicines and vaccines for important endemic diseases of the area All the stock must be immunized for endemic diseases of the area Surveillance and disease monitoring network to be established at Joint Director (Animal Husbandry) office in the district Adequate refreshment training on draught management to be given to VAS, Jr.VAS, LI with regard to health & management measures. Procure and stock multivitamins & area specific mineral mixture	Carryout deworming to all animals entering into relief camps Identification and quarantine of sick animals Constitution of Rapid Action Veterinary Force Performing ring vaccination (8 km radius) in case of any outbreak Restricting movement of livestock in case of any epidemic Rescue of sick and injured animals and their treatment Organize with community, daily lifting of dung from relief camps	Keep close surveillance on disease outbreak. Undertake the vaccination depending on need Keep the animal houses clean and spray disinfectants Farmers should be advised to breed their milch animals during July-September so that the peak milk production does not coincide with mid summer

Floods	In case of early forewarning (EFW), harvest all the crops (Paddy/groundnut /greengram)	Transportation of animals to elevated areas Proper hygiene and sanitation of the animal shed	Repair of animal shed Bring back the animals to the shed
	that can be useful as feed/fodder in future (store properly)	In severe storms, un-tether or let loose the animals	Cleaning and disinfection of the shed
	Don't allow the animals for grazing if severe floods are forewarned	Avoid soaked and mould infected feeds / fodders to livestock Emergency outlet establishment for required medicines or feed	Bleach (0.1%) drinking water / water sources
	Keep stock of bleaching powder and lime Carry out Butax spray for control of external	in each village Spraying of fly repellants in animal sheds	Deworming with broad spectrum dewormers
	parasites Identify the Clinical staff and trained paravets and indent for their services as per schedules Identify the volunteers who can serve in need		Proper disposable of the dead animals / carcasses by burning / deep burying (4-8 feet) with lime
	of emergency		powder (1kg for small ruminants and 5kg for large ruminants) in pit
	Arrangement for transportation of animals from low lying area to safer places and also for rescue animal health workers to get involve in rescue operations		Drying the harvested crop material and proper storage for use as fodder.
Cyclone	Harvest all the possible wetted grain (Paddy/groundnut /greengram etc) and use as animal feed.	Treatment of the sick, injured and affected animals through arrangement of mobile emergency veterinary hospitals / rescue animal health workers.	Repair of animal shed Deworm the animals through mass camps
	Stock of anti-diarrheal drugs and electrolytes should be made available for emergency transport	Diarrhea out break may happen. Health camps should be organized In severe cases un-tether or let loose the animals	Vaccinate against possible disease out breaks like HS, BQ, FMD and PPR
	Don't allow the animals for grazing in case of early forewarning (EFW) of cyclone	Arrange transportation of highly productive animals to safer place	Proper dispose of the dead animals / carcasses by burning / deep burying
	Incase of EFW of severe cyclone, shift the animals to safer places.	Spraying of fly repellants in animal sheds	(4-8 feet) with lime powder (1kg for small ruminants and 5kg for large ruminants) in pit
			Bleach / chlorinate (0.1%) drinking water or water resources

		Collect drowned crop material, dry it and store for future use
		Sowing of short duration fodder crops in unsown and water logged areas when crops are damaged and no chance to replant
		Application of urea (20-25kg/ha) in the inundated areas and CPR's to enhance the bio mass production.
Heat wave and cold wave	NA	

2.5.2 Poultry

	Suggested contingency measures		res
	Before the event ^a	During the event	After the event
Drought			
Shortage of feed ingredients	Storing of house hold grain like maize, broken rice etc, in to use as feed in case of severe drought	Supplementation only for productive birds with house hold grain Supplementation of shell grit (calcium) for laying birds Culling of weak birds	Supplementation to all survived birds
Drinking water		Use water sanitizers or offer cool hygienic drinking water	
Health and disease management	Culling of sick birds. Deworming and vaccination	Mixing of Vit. A,D,E, K and B-complex including vit C in drinking water (5ml in	Hygienic and sanitation of poultry house Disposal of dead birds by burning / burying with

	against RD and IBD	one litre water)	lime powder in pit
Floods			
Shortage of feed ingredients	In case of early forewarning of floods, shift the birds to safer place Storing of house hold grain like maize, broken rice, bajra etc,	Use stored feed as supplement Don't allow for scavenging Culling of weak birds	Routine practices are followed Deworming and vaccination against RD
Drinking water		Use water sanitizers or offer cool hygienic drinking water	
Health and disease management	In case of EFW, add antibiotic powder (Terramycin/Ampicilline/ Ampiclox etc., 10g in one litre) in drinking water to prevent any disease outbreak	Prevent water logging surrounding the sheds through proper drainage facility Assure supply of electricity by generator or solar energy or biogas Sprinkle lime powder to prevent ammonia accumulation due to dampness	Sanitation of poultry house Treatment of affected birds Disposal of dead birds by burning / burying with line powder in pit Disposal of poultry manure to prevent protozoal problem Supplementation of coccidiostats in feed Vaccination against RD
Cyclone			
Shortage of feed ingredients	In case of EFW, shift the birds to safer place Storing of house hold grain like maize, broken rice, bajra etc, Culling of weak birds	Use stored feed as supplement Don't allow for scavenging Protect from thunder storms	Routine practices are followed
Drinking water		Use water sanitizers or offer cool hygienic	

		drinking water	
Health and disease management	In case of EFW, add antibiotic powder in drinking water to prevent any disease outbreak	Sanitation of poultry house Treatment of affected birds Prevent water logging surrounding the sheds Assure supply of electricity Sprinkle lime powder (5-10g per square feet) to prevent ammonia accumulation due to dampness	Disposal of dead birds by burning / deep burying with lime powder in pit Disposal of poultry manure to prevent protozoal problem Supplementation of coccidiostats in feed Vaccination against Ranikhet Disease (0.5ml S/c)

2.5.3 Fisheries

		Suggested contingency measures	
	Before the event	During the event	After the event
1) Drought			
A. Capture			
Marine	Not applicable	Not applicable	Not applicable
Inland			
(i) Shallow water depth due	i. Rainwater harvesting	i. Shallow areas of derelict	i. Due to severe water shortage farmers have to
to insufficient rains/inflow	ii. Deepening/ Desilting of	water bodies can be used for	harvest fish in large quantities to avoid loss due to
	existing water bodies	raising table sized fishes using	mortality. Leading to difficulties in marketing the
	iii. Removal of debris and	stunted fish seeds and the	fish farmers can be trained on the frozen storage
	strengthening of pond	culture can be done in	techniques and in preparing value added products
	embankments through turfing	enclosures (pens). Pens of 0.1 to	(ready to eat and processed products)
		0.2ha are ideal for easy	ii. Adoption of short term culture of species
		operation and economical.	wherein culture of species having rapid initial
		ii. Indian major carps and	growth can be stocked. Eg. minor carps like silver

(ii) Changes in water quality	i. Strictly implement in avoiding the use of plastics and other non-biodegradable material along the river belts (intervention and	freshwater prawns are ideal species for culture. iii. Temporarily raising the height of the enclosures maybe done to prevent loss of stock in the event of sudden rise in water level due to sudden onset of rain or flooding. i. Reduced water volume in the pond/ local water bodies lowers its buffering capacity hence every precaution has to be taken	barb (Puntius gonionotus) and fringe lipped carp (Labeo fimbriatus) can be undertaken. iii. Culture of minor carp like Amblypharyngodon mola can be done in shallow ponds and this being an auto breeder it spawns two or three times in a year which also ensure auto stocking.
	polluting by human is a common factor) ii. Avoid entry of pollutants like industrial effluents, run off from agricultural land into rivers	while adopting use of manures and fertilizers to avoid onset of algal blooms and eutrophication	
(iii) Any other		i. Stunting of major carp fingerlings and stocking in grow out ponds as they grow faster (three times more growth than the non stunted fingerlings) ii. Ornamental fish rearing utilizing gold fishes, koi carp or	

		live bearers like mollies and guppies can be done in summer. This ensures money flow to the farmers. ** subsidy to farmers for inputs like feed, seed.	
B. Aquaculture/ Mariculture	Before the event	During the event	After the event
(i) Shallow water in ponds due to insufficient rains/inflow	 i. Water depth should be at least 1m for initiating fish culture. ii. Adopt low stocking density to reduce culture duration and culture should be done only after ensuring water availability for minimum period of 3 months. iii. In low tidal amplitude areas which receives north-east monsoon it is advised not to go for summer crop because of high temperatures which will lead to stress of culturable species. 	i. Farmers can be advised to take up integrated farming (poultry, piggery, duckery and animal husbandry with crops) to cut down cost on expensive inputs like feed and manure. ii. Avoid fertilization and manuring on supplementary basis. iii. Air breathing fish culture to be practised (Cat fish farming)	i. Prepare pond for the next crop after early harvest ii. Always keep a constant check on the onset of algal blooms which will cause mass mortality of fishes iii. Harvest fish broodstock if any and shift to deeper safer areas like cement systems in indoor units to utilize for breeding on onset of monsoon
(ii) Impact of silt load build up in ponds / change in water quality	 i. Rainwater harvesting ii. Deepening/ Desilting of existing water bodies iii. Removal of debris 	i. Feeding should be minimum to avoid organic loading	i. On onset of sudden heavy rains heavy mortality will result so feeding should be controlled to avoid waste accumulation on pond bottom soil.
(iii) Any other	i. The physico-chemical quality of water has to be monitored regularly for its suitability for fish	i. Concept of Re-circulatory system can be adopted as	i. Train the farmers to breed fish in captivity and produce required amount of seed either through

	culture.	additional water is not required	hormonal treatment and environment
		thereby curtailing need for water	manipulation.
		exchange.	ii. Use of cryopreserved milt supplied from
		ii. Use of aerators to overcome	research units to aid breeding and ensure healthy
		thermal stratification and build	stock
		up of ammonia during high	(in collaboration with TANUVAS)
		temperatures will help break the	
		thermal stratification	
		subsidy can be provided to	
		farmers for the aerators	
		iii. Partial harvesting to reduce	
		biomass thereby competition for	
		space and food is reduced.	
		iv. Reduced stocking densities	
2) Floods	Before the event	During the event	After the event
A. Capture			
Marine	i. Train fisher folk on hygienic handling of fishes,	i. Avoid fishing in deeper	i. Loss incurred should be reported will be
	short and long term preservation techniques and on	waters to avoid loss to gear,	assessed by the State Fisheries Department
	preparation and packaging of value added fish	craft and human lives.	officials and reimbursed.
	products – as a small scale village activity		
	ii. Establish cold chain facilities		
	iii. Ensure strengthening of coastal belt by planting		
	and maintaining the mangrove ecosystems		
	** mangrove wetlands mitigate the adverse impact		
	of storms, cyclones Tsunami in coastal areas and		

	** mangroves are ideal breeding ,nursery and feeding grounds for a number of commercially important prawns, fishes and other shell fishes. iv. Ecologically sensitive areas to be earmarked such as mangroves, corals and estuaries to avoid overfishing v. Commercial exploitation of coral reefs and large scale removal of mangrove vegetation to be surveyed as this leads to dwindling fish harvests		
Inland (i) Average compensation	NA	NA	
paid due to loss of human life			
(ii) No. of boats / nets/damaged	NA	NA	As per the norms of the State Government and implemented by the State Fisheries Department
(iii) No. of houses damaged	NA	NA	
(iv) Loss of stock	Sell the available fish stock as much as possible	Installation of gill net and using cast net for fishing the stock escapement through flooding	Onset of toxic gases in the system hence immediate stocking of fishes should not be carried out.
	Strengthening of bunds and embankments either		Orest of tonic coopering the content of
(v) Changes in water quality	through turfing and terracing to avoid water overflow or entry of waters from outside.	** Water should not be used for domestic purposes	Onset of toxic gases in the system hence immediate stocking of fishes should not be carried out.
	Water quality management to be followed thoroughly by weekly sampling to monitor water		Ulcers and pox diseases in fishes will occur hence the fish stock has to be discarded or buried.
(vi) Health and diseases	quality parameters		

B. Aquaculture/ Mariculture in ponds	Before the event	During the event	After the event
(i) Inundation with flood water	i. Avoid culture of fishes requiring longer duration of culture.ii. Initiating fish culture in advance in areas frequently prone to flooding.	Immediately harvest the stocked fishes	
(ii) Water exchange and changes in water quality	i. Strengthening of bunds and embankments either through turfing and terrracing		Application of lime to stabilize pH.
(iii) Health and diseases	i. Water quality management to be followed thoroughly by weekly sampling to monitor water quality parameters		Discard diseased stock and the following measures to be practiced: i. Drying up of confined water bodies ii. Let pond bottom to sun dry by cracking of soil to let out the release of obnoxious gases and other pests iii. Application of lime to balance soil pH.
(iv) Loss of stock and inputs (feed, chemicals etc)	The stock (feed and medicines) have to be stored separately in rooms designed for the purpose with air circulation facilities and they have to be stored on raised platforms to avoid loss		Discard stock if affected by water as they will lead to fungal borne infections in the fish stock.
(v) Infrastructure damage (pumps, aerators, huts etc)	i. Initiating fish culture in advance in areas frequently prone to flooding to prevent damage to the infrastructure		** As on date there has been no measure to give subsidy to the inland fish farmers for loss of fish stock or infrastructure hence the farmers are suffering a heavy loss.

(vi) Any other			** Therefore suggestions can be made to the Government to assess the impact of damage and the rate of compensation can be decided by the officials
	State Fisheries Department to avail the formulated co	ompensation	g inland/marine fish farmers should register with the
3. Cyclone / Tsunami	Before the event	During the event	After the event
A. Capture			
Marine			
(i) Average compensation paid due to loss of fishermen lives	**As per the existing government norms compensation is given to the fisherfolk whenever there is loss due to the impacyclones/tsunami		
(ii) Avg. no. of boats / nets/damaged	**As per the existing government norms compensate cyclones/tsunami	ion is given to the fisherfolk when	ever there is loss due to the impact of
(iii) Avg. no. of houses damaged	**As per the existing government norms compensate cyclones/tsunami	ion is given to the fisherfolk when	ever there is loss due to the impact of
Inland	Cyclone / Tsunami		
B. Aquaculture/ Mariculture	Before the event	During the event	After the event
(i) Overflow / flooding of ponds	i. Planting trees like casuarinas along coastal belt to avoid coastal erosion and inundation of sea waters.		
(ii) Changes in water quality (fresh water / brackish water	i. Stocking fishes which can tolerate wide salinity		Application of lime to stabilize pH.

ratio)	changes eg. Milkfish, pearl spot etc.		
(iii) Health and diseases	i. Water quality management to be followed thoroughly by weekly sampling to monitor water quality parameters		Discard diseased stock and the following measures to be practiced: i. Drying up of confined water bodies ii. Let pond bottom to sun dry by cracking of soil to let out the release of obnoxious gases and other pests iii. Application of lime to balance soil pH.
(iv) Loss of stock and inputs (feed, chemicals etc)	i.The stock (feed and medicines) have to be stored separately in rooms designed for the purpose with air circulation facilities and they have to be stored on raised platforms to avoid loss		Discard stock if affected by water as they will lead to fungal borne infections in the fish stock.
(v) Infrastructure damage (pumps, aerators, shelters/huts etc)	Initiating fish culture in advance in areas frequently prone to flooding to prevent damage to the infrastructure		** Special emphasis can be made to the Government for compensation to the practicing inland fish farmers as there is no help from the Government as given to the fisher folk suffering damages due to cyclone. The practicing inland/marine fish farmers should register with the State Fisheries Department to avail the formulated compensation
(vi) Any other	Training programmes for stakeholders including resource users, planners and policy makers on coastal regulations, shoreline protection and environmental awareness.		
4. ****Heat wave and cold wave	Before the event	During the event	After the event
A. Capture Marine			i. To conduct studies on the ecological changes to

			assess the density and diversity of phyto and zooplankton and other benthic macro fauna (collaborative work with State Universities-TANUVAS)
Inland			
B. Aquaculture	Before the event ^a	During the event	After the event
(i) Changes in pond environment (water quality)			
(ii) Health and Disease management			
(iii) Any other	 i. Conservation of our coral reefs (natural treasures) as they are the most diversified and complex marine ecosystems ii. Conserve seagrass beds by imposing strict measures on trawling, removal for commercial purposes. 		